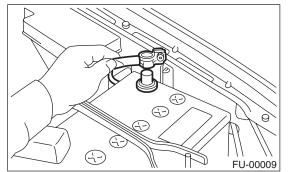
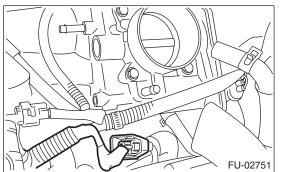
7. Knock Sensor

A: REMOVAL

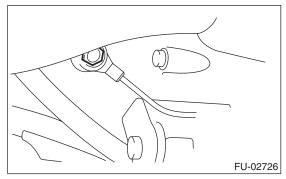
1) Disconnect the ground cable from the battery.



- 2) Remove the collector cover.
- 3) Remove the intercooler. <Ref. to IN(H4DOTC)-
- 11, REMOVAL, Intercooler.>
- 4) Disconnect the knock sensor connector.



5) Remove the knock sensor from the cylinder block.



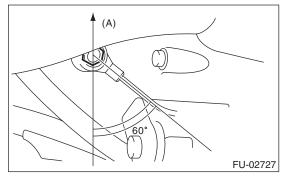
B: INSTALLATION

1) Install the knock sensor to the cylinder block.

Tightening torque: 24 N⋅m (2.4 kgf-m, 17.4 ft-lb)

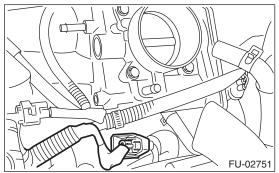
NOTE:

The portion of the knock sensor cord that is pulled out must be positioned at a 60° angle relative to the engine rear.



(A) Front side

2) Connect the knock sensor connector.



3) Install the intercooler.

<Ref. to IN(H4DOTC)-11, INSTALLATION, Intercooler.>

- 4) Install the collector cover.
- 5) Connect the ground cable to the battery.

